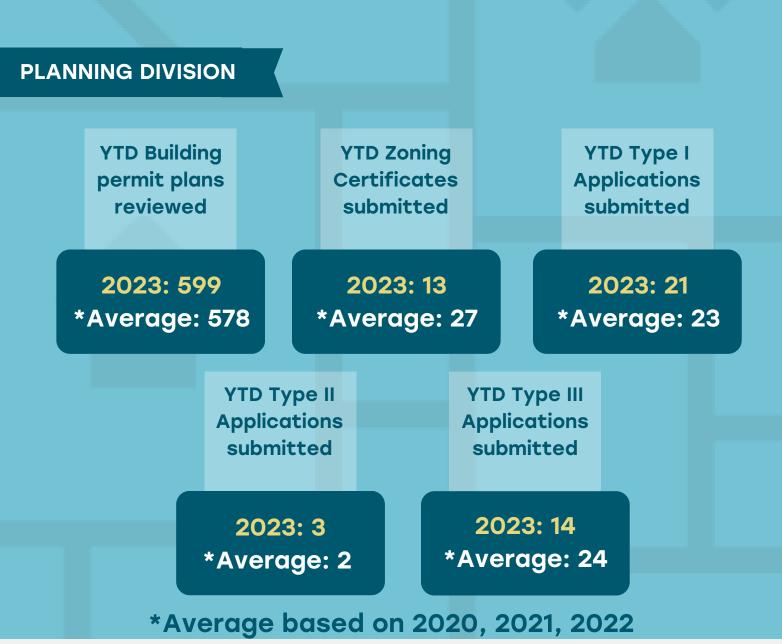
Apr. 2023

DEVELOPMENT CD Report



2023 \$59,025,648 *Average \$53,825,323

2023 \$30,914,511 *Average \$51,486,852 2023 \$69,085,676 *Average \$73,843,965 2023 \$45,860,509 *Average \$52,975,633



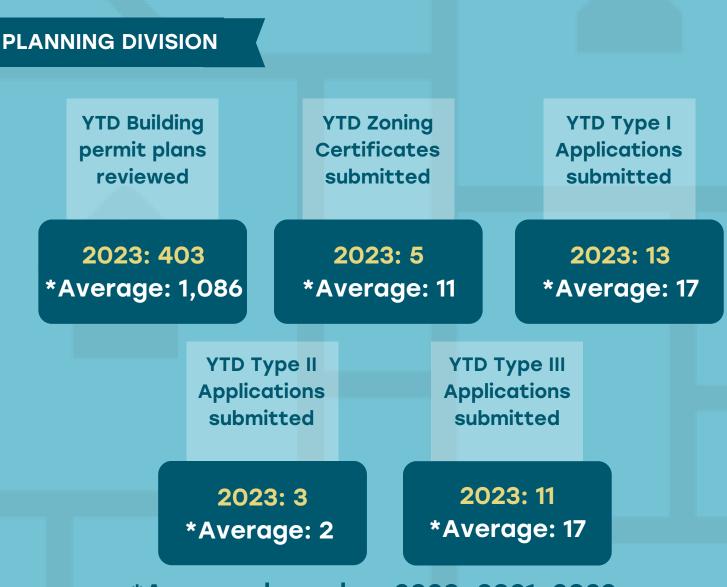
Mar. 2023





2023 \$30,861,336 *Average \$28,132,082

2023 \$23,049,511 *Average \$47,114,145 2023 \$59,162,496 *Average \$33,788,546 2023 \$36,171,672 *Average \$33,951,048



*Average based on 2020, 2021, 2022

Feb. 2023

DEVELOPMENT CD Report



2023 \$26,621,277 *Average \$14,151,366

2023 \$8,832,511 *Average \$40,280,526 2023 \$48,871,305 *Average \$23,501,822

2020, 2021, 2022

2023 \$25,508,068 *Average \$23,426,038

PLANNING DIVIS					
YTD Build permit pl reviewe	ans	YTD Zoning Certificate submitted	S	YTD Type I Applications submitted	
2023: 2 *Average		2023: 3 *Average:	5	2023: 9 *Average: 11	
	YTD Type Applicatio submitte	ons	YTD Type Applicationsubmitte	ons	
	2023: *Average		2023: 3 *Average		
* ^ 1	veraae ha	sed on 20	20 2021	2022	

Average

Jan. 2023





2023 \$2,145,700 *Average \$5,639,242

2023 \$15,000 *Average \$9,556,345 2023 \$27,690,880 *Average \$13,138,052 2023 \$11,338,331 *Average \$8,304,798



Dec. 2022

DEVELOPMENT CD Report



2022 \$188,732,713 *Average \$161,832,438

2022 \$139,624,753 *Average \$115,057,931 2022 \$204,326,722 *Average \$178,312,896 2022 \$156,769,542 *Average \$1,26,187,158



*Average based on 2020, 2021, 2022

Nov. 2022

DEVELOPMENT CD Report



2022 \$179,099,714 *Average \$135,563,481

2022 \$139,424,753 *Average \$107,870,899 2022 \$182,909,453 *Average \$164,944,089 2022 \$152,973,550 *Average \$119,663,456

PLANNING DIVISI	ON							
YTD Buildir permit plan reviewed	ns	YTD Zoning Certificate submitted	S	YTD Type I Applications submitted				
		2022: 79 Average:						
	YTD Type II Applications submitted		YTD Type Applicatic submitte	ons				
2022: 5 *Average: 4			2022: 65 *Average: 64					
*Average based on 2020, 2021, 2022								

Oct. 2022





\$168,603,155 *Average \$128,344,876 2022 \$127,004,753 *Average \$101,364,232 2022 \$166,521,298 *Average \$149,720,668 2022 \$142,674,739 *Average \$110,017,188

		_							
PLANNING [DIVISION (
perm	Building hit plans iewed	Certif	oning icates itted	Applic	Type I cations nitted				
2022: 2,382 *Average: 1,931			2022: 77 *Average: 99		2022: 59 *Average: 65				
	YTD Type II Applications submitted		Appli	Type III ications mitted					
2022: 2			2022: 62						
*Average: 4 *Average: 60 *Average based on 2020, 2021, 2022									



\$162,585,534 *Average \$115,801,251 2022 \$122,598,352 *Average \$85,315,419 2022 \$149,498,730 *Average \$127,027,907 2022 \$125,984,399 *Average \$98,947,775

Sept. 2022





2022 \$139,176,026 *Average \$101,768,334

2022 \$122,588,652 *Average \$84,335,852 2022 \$131,310,634 *Average \$116,440,860 2022 \$109,650,552 *Average \$89,750,847

August 2022





2022 \$109,674,512 *Average \$78,929,094

2022 \$122,578,952 *Average \$79,419,908 2022 \$121,217,429 *Average \$108,700,236 2022 \$99,207,315 *Average \$78,282,315

July 2022



ROCHESTER COMMUNITY DEVELOPMENT CD Report



June 2022

2022 \$77,973,931 *Average \$62,692,842

2022 \$112,050,823 *Average \$74,478,508

2022 \$86,912,853 *Average \$86,920,568

2022 \$86,912,853 *Average \$69,000,870





\$66,683,573 *Average \$53,464,972 2022 \$99,358,319 *Average \$59,535,053 2022 \$96,926,710 *Average \$81,907,312 2022 \$75,201,939 *Average \$59,033,651

May 2022

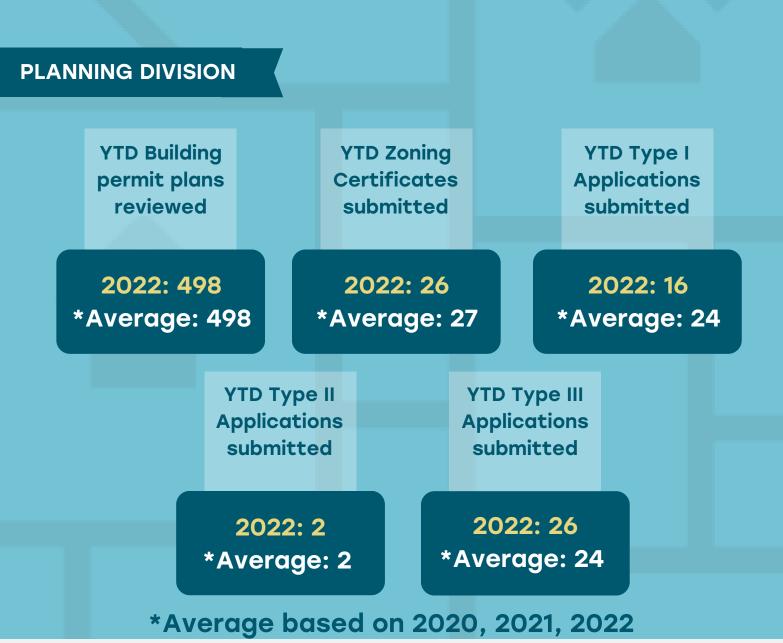




2022 \$59,012,509 *Average \$45,904,972

2022 \$106,746,319 *Average \$53,824,519 2022 \$76,843,464 *Average \$67,794,227 2022 \$49,738,964 *Average \$45,209,422

April 2022





\$43,876,667 *Average \$28,132,082 2022 \$89,615,199 *Average \$47,144,145 2022 \$22,443,956 *Average \$33,788,546 2022 \$37,874,355 *Average \$33,951,048

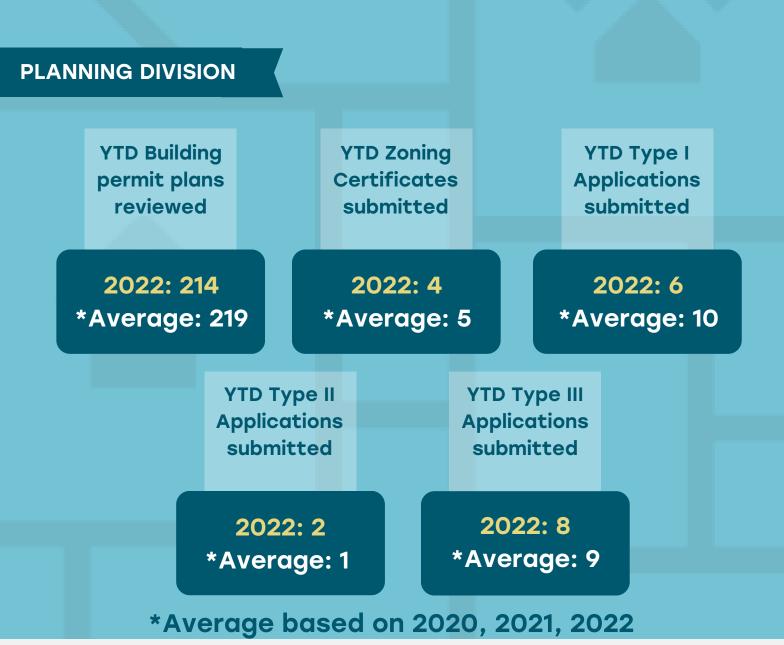
March 2022



February 2022 COMMUNITY DEVELOPMENT CD Report



\$23,524,500 *Average \$14,151,366 2022 \$80,827,820 *Average \$40,280,526 2022 \$12,993,045 *Average \$23,501,882 2022 \$28,094,945 *Average \$23,426,038



January 2022 COMMUNITY COMMUNITY COMMUNITY COMMUNITY COMPONENT CD Report



2022 \$4,311,500 *Average \$5,639,242

2022 \$3,225,820 *Average \$9,556,345 2022 \$5,936,476 *Average \$13,138,052 2022 \$5,783,407 *Average \$8,304,798

